



New gaseous transmissions in ACRANEB

(presented by J. Mašek)

ALARO-1 Brainstorming

Prague, 6.-7.3.2013

Introduction

- in ALARO-1 Working Days (Ljubljana, June 2012) it seemed that the only remaining problem concerns H₂O e-type continuum
- development of single column versions for both SPLIDACO reference and ACRANEB2 scheme enabled extensive testing and comparison with published results for ICRCCM benchmark cases
- it showed that there are still far more problems in thermal band, some of them being fundamental
- ICRCCM reference in solar band is missing, still the situation is simpler here in the absence of clouds

Problems (• – mostly cured, \circ – to be cured)

- \circ fitting reference (thermal H_2O and its e-type continuum, CO_2+ composition, solar O_3)
- double temperature dependency of broadband thermal transmissions
- accuracy of individual gaseous fits
- parameterization of non-random gaseous overlaps (sufficiency of pair overlaps, accuracy)
- broadband Voigt treatment
- NER bracketing technique and statistical model
- issues to be addressed before publication (spectral overlap between gases and clouds, reliable fitting reference for gases, comparisons with clouds and aerosols present)

General remarks concerning presented results

• used radiative transfer models (from GFDL and GLA line by line models we have only publicly available results):

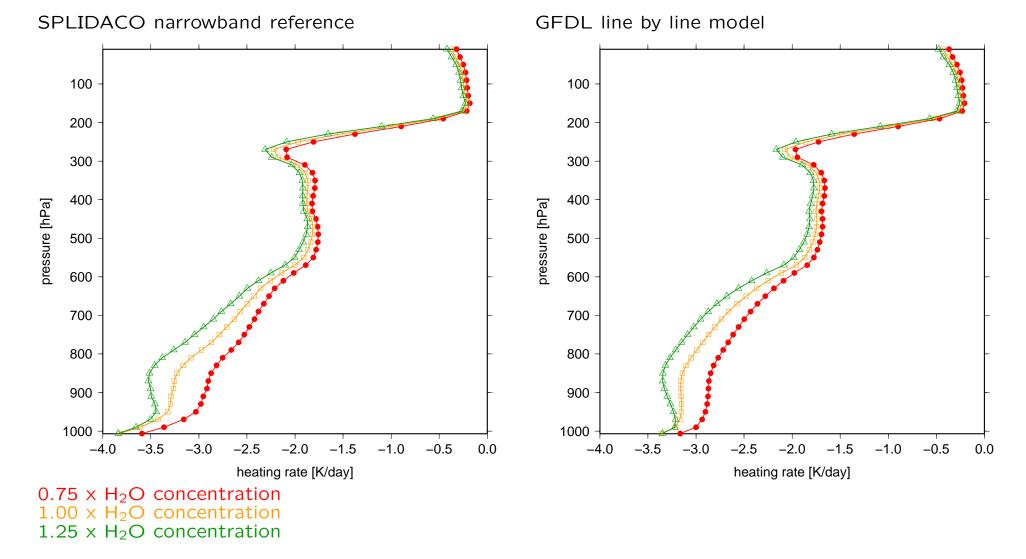
ACRANEB
 - old ALADIN/ALARO radiation scheme (currently operational)
 - new ALADIN/ALARO radiation scheme
 - new ALADIN/ALARO radiation scheme
 - narrowband reference based on emissivity type computation (thermal band only)
 ACRANEB2/SPLIDACO
 - narrowband reference based on NER scheme in thermal band
 - LBL model of NOAA Geophysical Fluid Dynamics Laboratory
 - LBL model of NASA Goddard Laboratory for Atmospheres

- all ACRANEB, ACRANEB2 and ACRANEB2/SPLIDACO thermal computations are done in LRAUTOEV mode, i.e. without using statistical model, evaluating transmissions between each pair of levels
- fixed CO₂+ composition used in SPLIDACO inputs (corresponds to atmosphere of early 1990s):

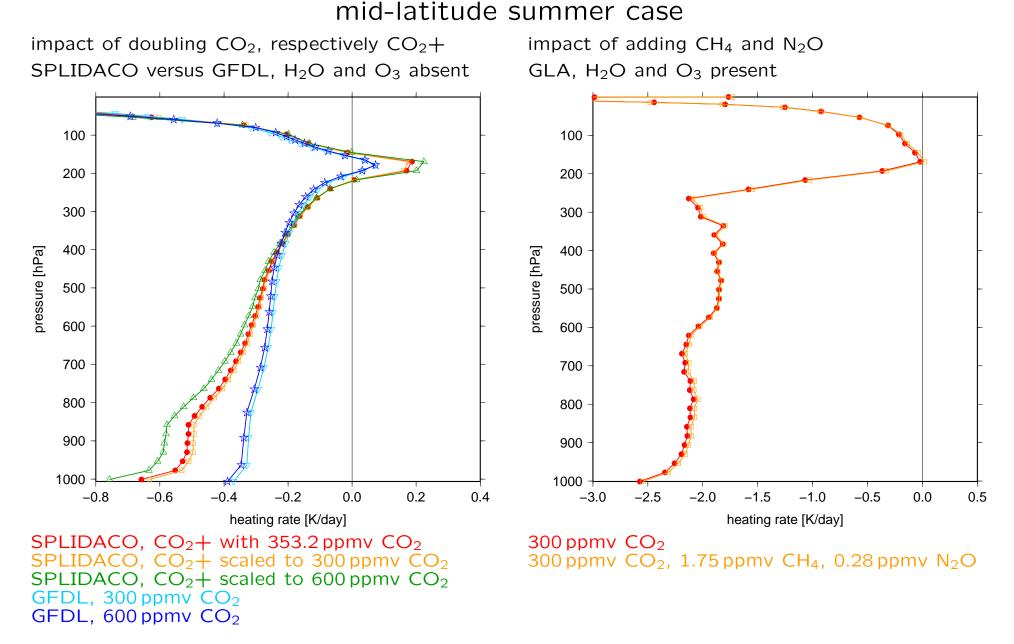
CO_2	 353.200 ppmv
N_2O	 0.310 ppmv
CO	 0.120 ppmv
CH_4	 1.725 ppmv
O ₂	 209480.600 ppmv

Problem with fitting reference – thermal H_2O

mid-latitude summer case, H_2O only (including e-type continuum)



Problem with fitting reference – thermal CO_2 +

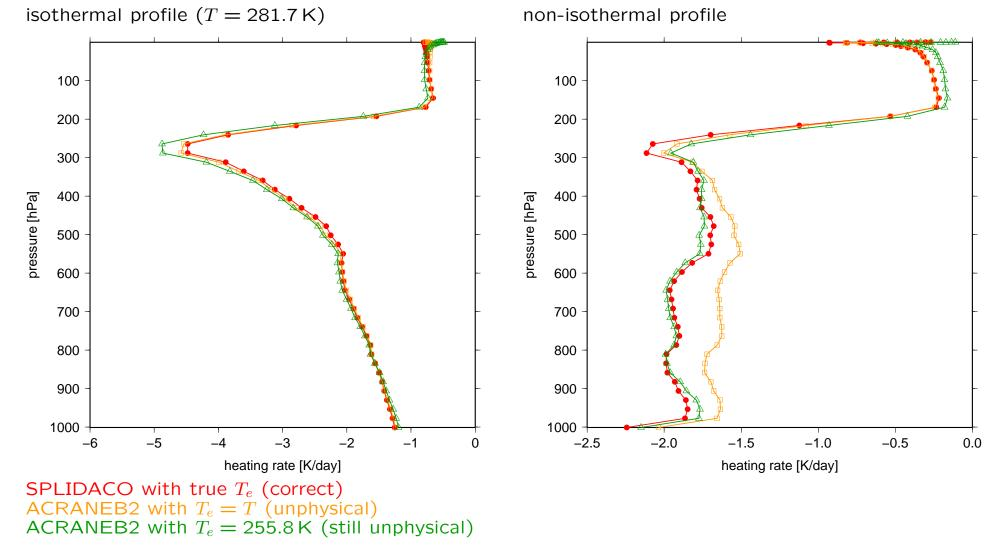


Double temperature dependency of broadband thermal transmissions

- in thermal band, broadband transmission τ should be function of absorber amount u, pressure p and **two** temperatures: temperature of transmitting medium T and temperature of emitting body T_e (entering via Planck weights)
- both original SPLIDACO reference and ACRANEB scheme used assumption $T_e = T$, which is unphysical and causes significant error
- implementation of $T_e \neq T$ is straightforward in emissivity type computation, but much more tricky in NER scheme
- it can be made tractable by linearizing Planck weights with respect to temperature T_e and using two sets of spectrally averaged quantities – one with weights proportional to $B_{\nu}(T_0)$, another to $dB_{\nu}/dT(T_0)$

Error introduced assuming $T_e = T$

mid-latitude summer case, H_2O only (excluding e-type continuum)



Impact of linearization of Planck weights with respect to temperature

mid-latitude summer case, all gases, SPLIDACO vertical axis linear in pressure vertical axis logarithmic in pressure 10¹ 100 200 10² 300 pressure [hPa] 400 pressure [Pa] 500 10³ 600 700 10⁴ 800 900 10⁵ 1000 -2.5 -2.0 -1.5 -1.0 -0.5 -10 -3.5 -3.0 0.0 0.5 -12 -8 -2 -14 -6 0 -4 2 heating rate [K/day] heating rate [K/day] true Planck weights Planck weights linearized in T_e

Planck weights with constant $T_e = 255.8 \text{ K}$

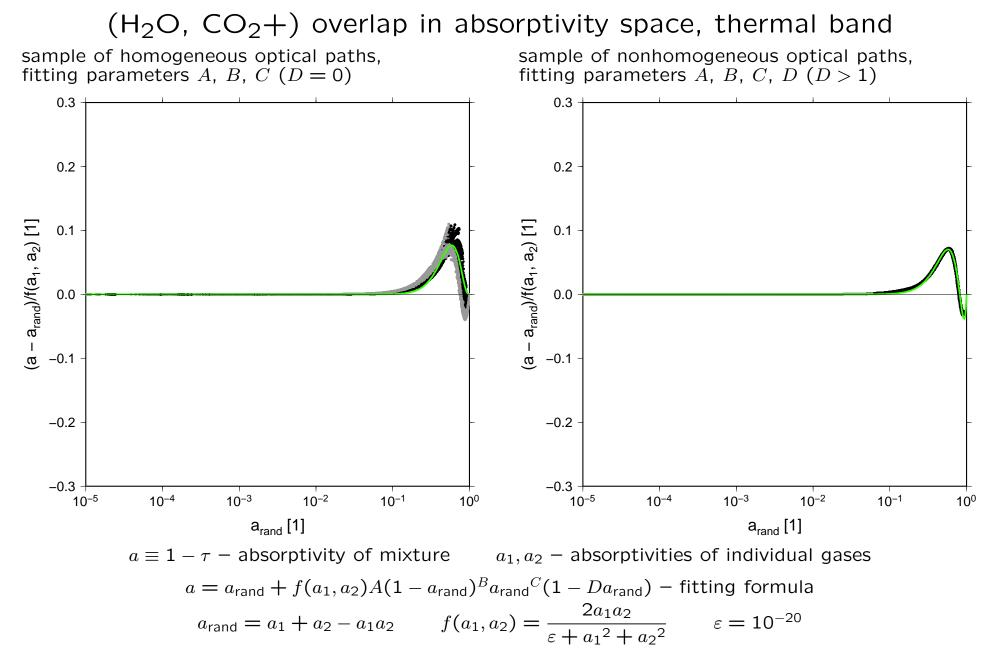
Accuracy of individual gaseous fits

- new broadband optical depths are based on Malkmus formula with additional 2-parametric rescaling taking into account secondary saturation (6 fitting parameters per gas and band)
- accuracy of such fits is not sufficient for individual gases, secondary corrective fits had to be introduced (27 additional fitting parameters per gas and band)
- since corrective fits are both pressure and temperature dependent, for nonhomogeneous optical paths they require ad hoc computation of $p_{\rm avg}$ and $T_{\rm avg}$
- such averaging is not fully consitent with Curtis-Godson approximation, but apparently it works with absorber amount weighted p_{avg} and T_{avg}

Parameterization of non-random gaseous overlaps

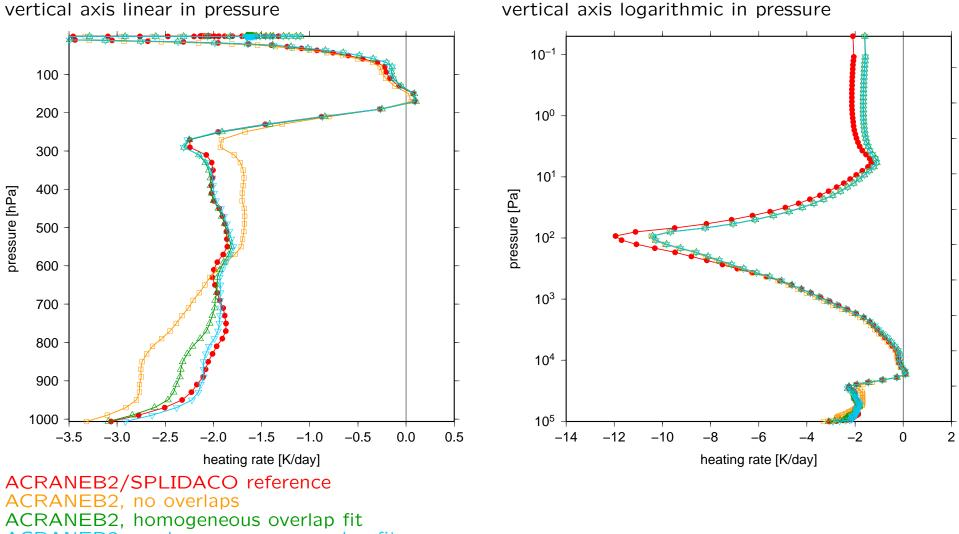
- in thermal band, gaseous overlaps cannot be ignored
- proposed parameterization relied on dominant role of pair overlaps
- however, this assumption turned to be false when H_2O e-type continuum was treated as separate pseudo-gas
- inclusion of e-type continuum into H_2O transmission (thus making it q_V dependent) solved the problem
- still, accuracy of parameterized pair overlaps was insufficient when fitted on sample of homogeneous optical paths (long homogeneous paths never occur in atmosphere)
- refitting on sample of nonhomogeneous optical paths extracted from
 5 ICRCCM cases with revised fitting function helped

Homogeneous versus nonhomogeneous overlap fit



Impact of nonhomogeneous overlap fit

mid-latitude summer case, all gases, thermal band

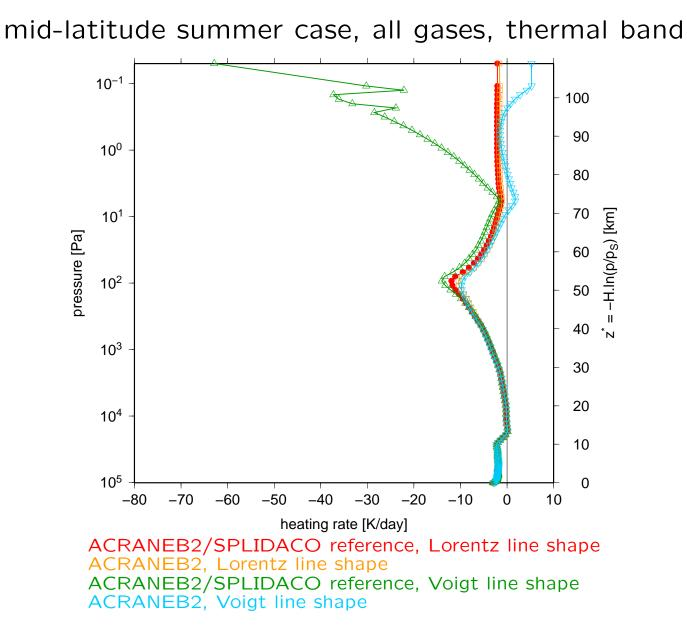


ACRANEB2, nonhomogeneous overlap fit

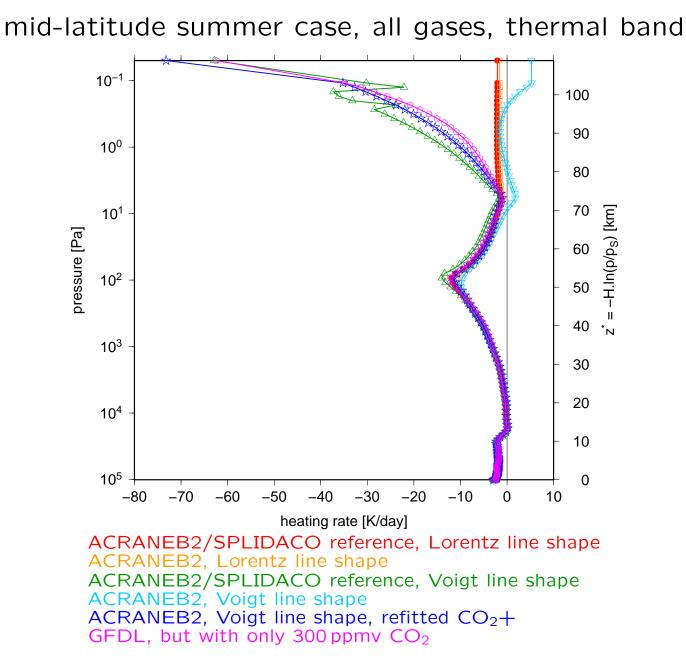
Broadband Voigt treatment

- effect of Voigt line shape is negligible in troposphere, but absolutely dominant above \sim 70 km altitude (not yet interesting for LAM with 87 levels, but important for global models)
- treatment of Voigt line shape works well in narrowband case, but failed completely in broadband
- miraculous cure was refitting CO_2 + with restricted range of absorber amount (in thermal band $u_{max} = 1000$ Pa was used originally, while 100 Pa column is fully sufficient for Earth's atmosphere)

Impact of Voigt line shape



Impact of Voigt line shape

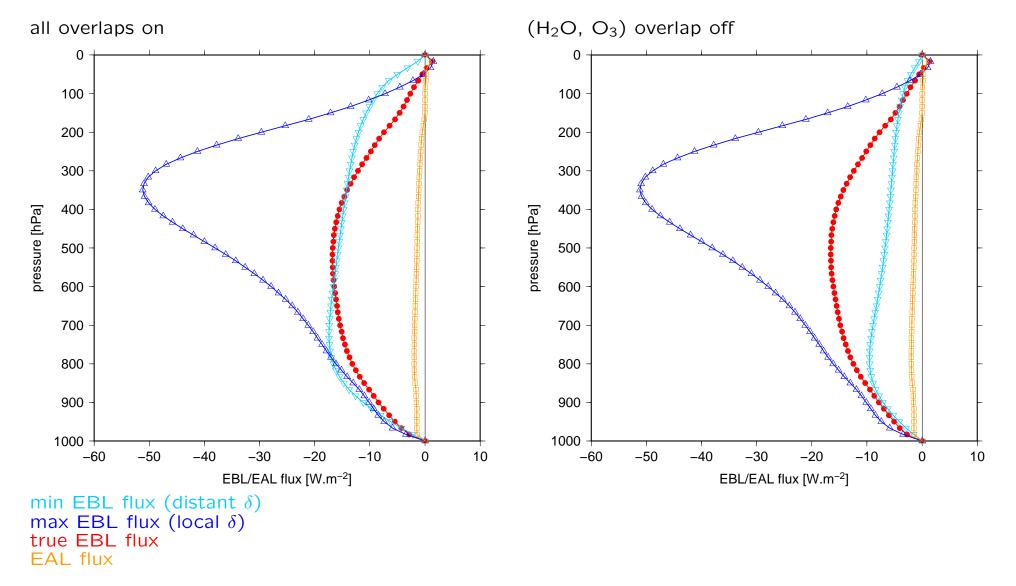


NER bracketing technique and statistical model

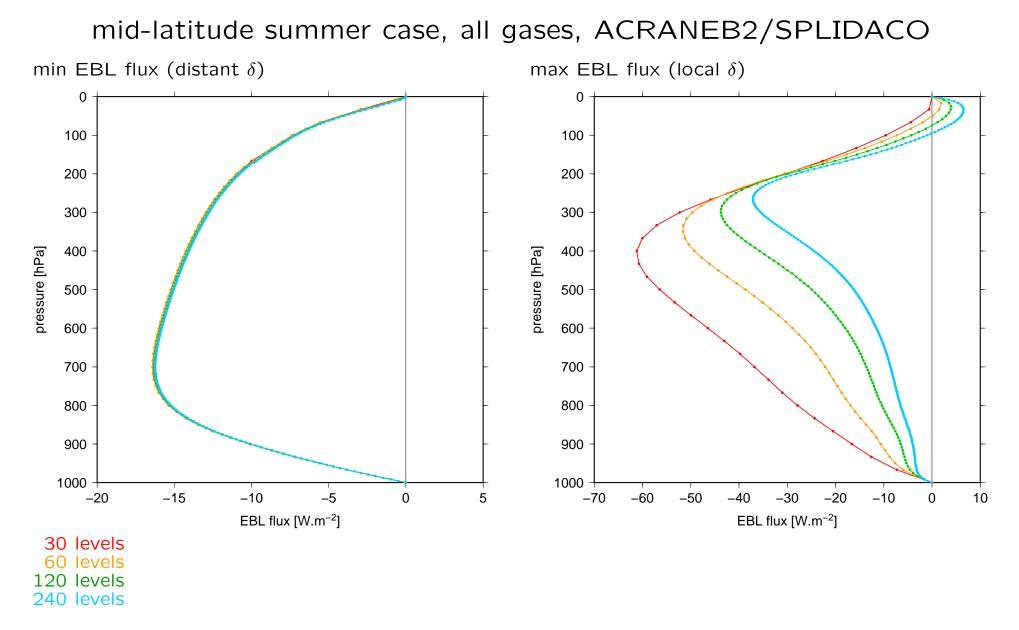
- when gaseous overlaps are present, they send true EBL flux out of bracket given by using distant and local optical depths δ
- guilty overlap pair is (H₂O, O₃), having strong impact on min EBL flux but fortunately negligible impact on true EBL flux \Rightarrow it can be switched off without much harm
- on the other hand, max EBL flux strongly depends on vertical resolution and statistical fit will have to take this into account

True EBL flux out of bracket

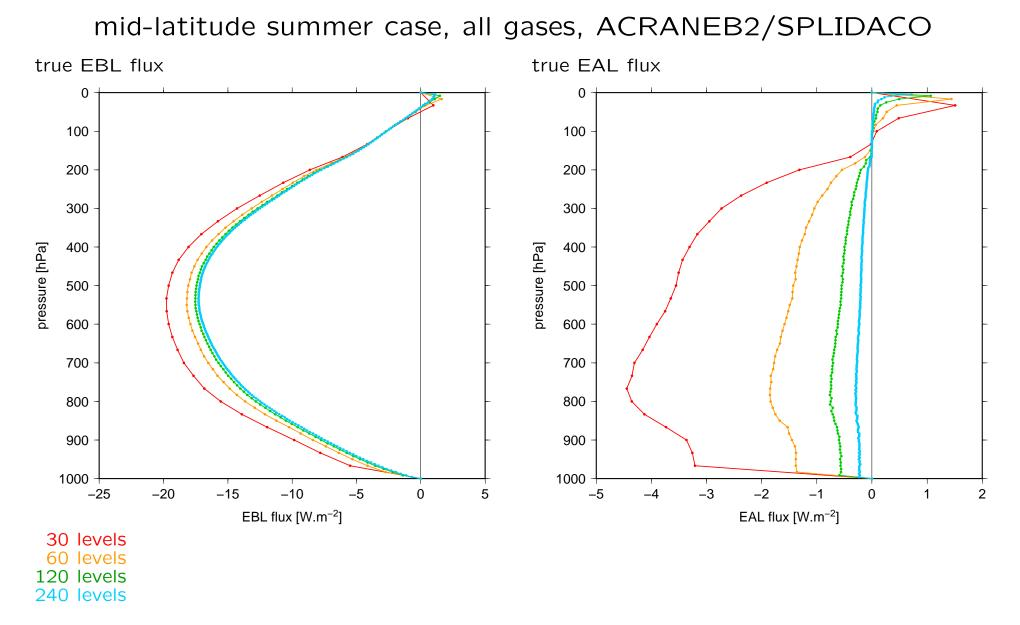
mid-latitude summer case, all gases, ACRANEB2



Dependency of min/max EBL fluxes on vertical resolution



Dependency of true EBL/EAL fluxes on vertical resolution



Current method

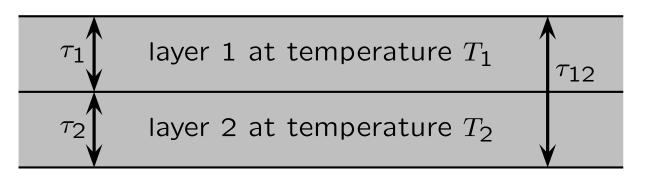
- gaseous overlaps fitted against SPLIDACO reference, using set of homogeneous optical paths (15 pressures, 5 temperatures, 33 absorber amounts)
- H₂O e-type continuum imported from MT_CKD model developed by AER RT group
- gaseous overlaps fitted using nonhomogeneous optical paths extracted from 5 ICRCCM cases
- transmission part including LRAUTOEV branch completely rewritten
- NER part unchanged thanks to suitably redefined inputs ⇒ we can fully benefit from existing implementation of LRPROX, LRTDL, LRSTAB and LRTPP options
- still there are expected small changes in statistical model

Linearization of Planck weights with respect to temperature

$$\int_{0}^{\infty} \pi B_{\nu}(T) \, \mathrm{d}\nu = \sigma T^{4} \quad \Rightarrow \quad \int_{0}^{\infty} \pi \frac{\mathrm{d}B_{\nu}}{\mathrm{d}T}(T) \, \mathrm{d}\nu = 4\sigma T^{3}$$
$$\tilde{w}_{\nu} \equiv \frac{1}{\sigma T_{0}^{4}} \cdot \pi B_{\nu}(T_{0}) \qquad \tilde{w}_{\nu} \equiv \frac{1}{4\sigma T_{0}^{3}} \cdot \pi \frac{\mathrm{d}B_{\nu}}{\mathrm{d}T}(T_{0})$$
$$w_{\nu}(T) = \frac{\pi B_{\nu}(T)}{\sigma T^{4}} \approx w_{\nu}(T_{0}) + \frac{\mathrm{d}w_{\nu}}{\mathrm{d}T}(T_{0}) \cdot (T - T_{0}) =$$
$$= \tilde{w}_{\nu} + 4\left(\frac{T}{T_{0}} - 1\right)(\tilde{w}_{\nu} - \tilde{w}_{\nu})$$
$$\downarrow$$
$$\tau^{T} = \tilde{\tau} + 4\left(\frac{T}{T_{0}} - 1\right)(\tilde{\tau} - \tilde{\tau})$$

 $ilde{ au}$, $ilde{ au}$ – broadband transmissions averaged with weights $ilde{w}_{
u}$, $ilde{ ilde{w}}_{
u}$

Spectral averaging in NER exchanges (case of adjacent layers)



• original ACRANEB treatment (bar indicates spectral averaging using $T = T_e$ assumption combined with Curtis-Godson approximation):

$$E_{12} = (\sigma T_1^4 - \sigma T_2^4) \cdot \overline{1 - \tau_1 - \tau_2 + \tau_{12}} \equiv \\ \equiv (\sigma T_1^4 - \sigma T_2^4) \overline{\Delta \tau}$$

• physically correct treatment (bar indicates spectral averaging with given temperature T_e):

$$E_{12} = \sigma T_1^4 \cdot \overline{1 - \tau_1 - \tau_2 + \tau_{12}}^{T_1} - \sigma T_2^4 \cdot \overline{1 - \tau_1 - \tau_2 + \tau_{12}}^{T_2} \equiv \\ \equiv \sigma T_1^4 \overline{\Delta \tau}^{T_1} - \sigma T_2^4 \overline{\Delta \tau}^{T_2}$$

Spectral averaging in NER exchanges (generally valid formula)

 original treatment can be made equivalent to the correct one by defining:

$$\overline{\Delta \tau}^{\text{true}} \equiv \frac{\sigma T_1^4 \overline{\Delta \tau}^{T_1} - \sigma T_2^4 \overline{\Delta \tau}^{T_2}}{\sigma T_1^4 - \sigma T_2^4}$$

- terms $\overline{\Delta \tau}^{T_1}$ and $\overline{\Delta \tau}^{T_2}$ can be expressed using \tilde{w}_{ν} and $\tilde{\tilde{w}}_{\nu}$ weighted quantities (linearization with respect to temperature)
- finally, exchange can be manipulated into form:

$$E_{12} = (\sigma T_1^4 - \sigma T_2^4)\overline{\Delta\tau}^{\text{true}}$$
$$\overline{\Delta\tau}^{\text{true}} = \Delta\tilde{\tau} + 4\left(\frac{T_1}{T_0} \cdot \frac{1 + x + x^2 + x^3 + x^4}{1 + x + x^2 + x^3} - 1\right)\left(\Delta\tilde{\tilde{\tau}} - \Delta\tilde{\tau}\right)$$

 $x \equiv \frac{T_2}{T_1}$ T_0 – linearization temperature (255.8 K)

Using LRTDL option

- when LRPROX is used (adjacent exchanges computed exactly), option LRTDL relaxes simplifying assumption $\overline{\tau_{12}} = \overline{\tau_1} \cdot \overline{\tau_2}$
- in original ACRANEB code this was implemented using corrective ratio:

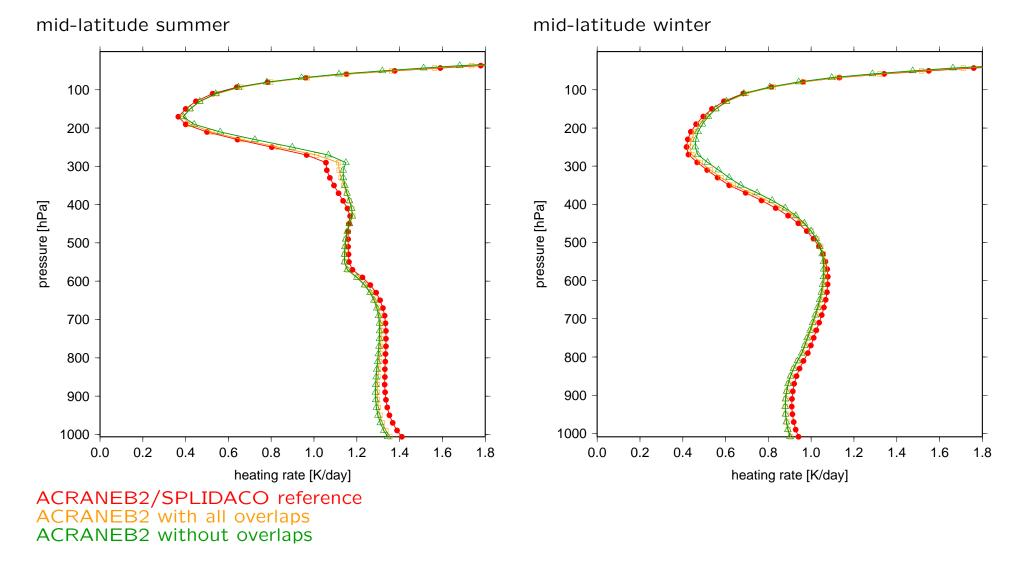
$$\mathsf{PGRPROX} = \frac{\overline{\tau_{12}}}{\overline{\tau_1} \cdot \overline{\tau_2}}$$

- in the new scheme, EAL term must accomodate $T_e \neq T$ assumption
- correct EAL flux is obtained with redefined PGRPROX:

$$\mathsf{PGRPROX} = \frac{\overline{\tau_{12} - \tau_1 - \tau_2}^{\mathsf{true}} + \overline{\tau_1}^{T_1} + \overline{\tau_2}^{T_2}}{\overline{\tau_1}^{T_1} \cdot \overline{\tau_2}^{T_2}}$$

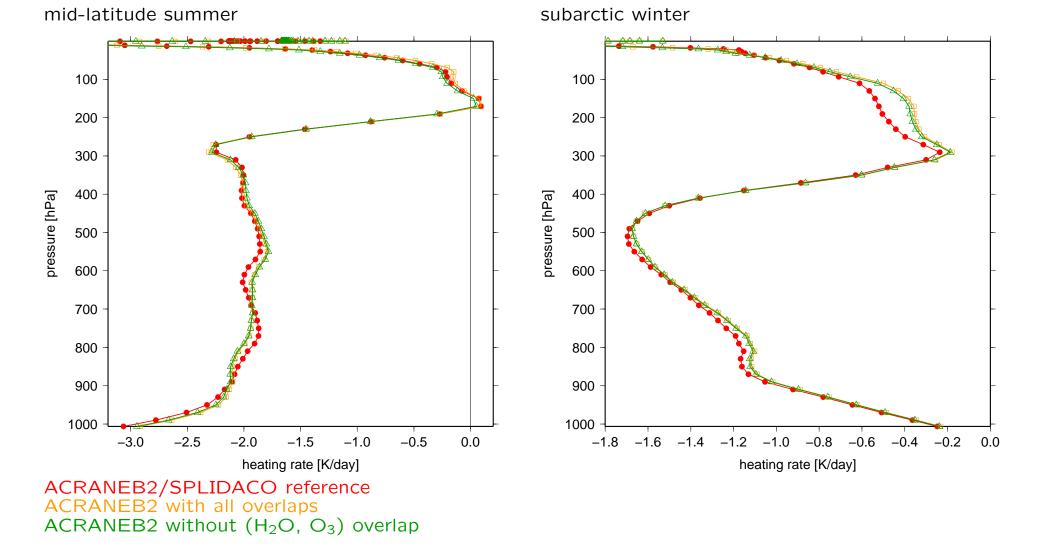
Results obtained with current method – solar band

all gases present



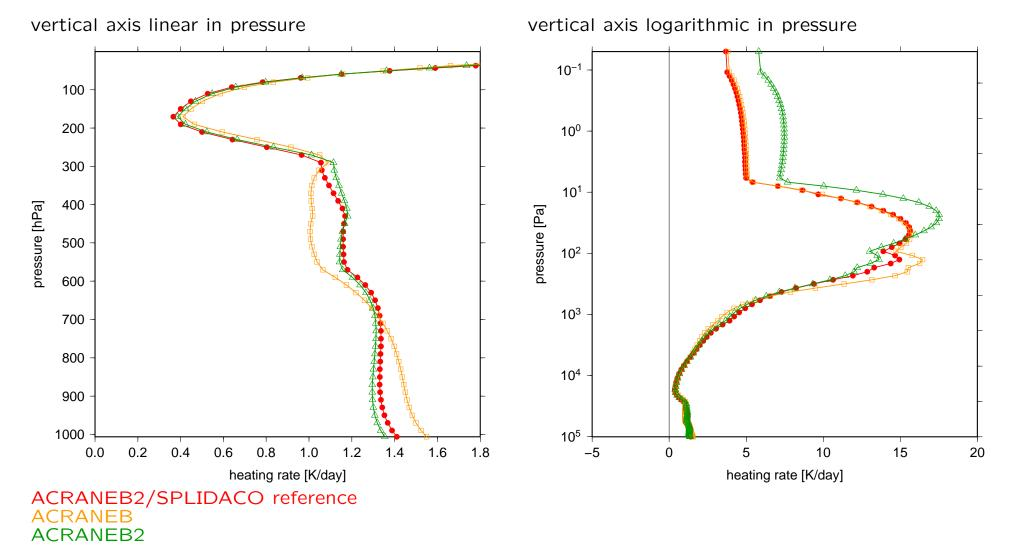
Results obtained with current method – thermal band

all gases present



Comparison with old ACRANEB – solar band

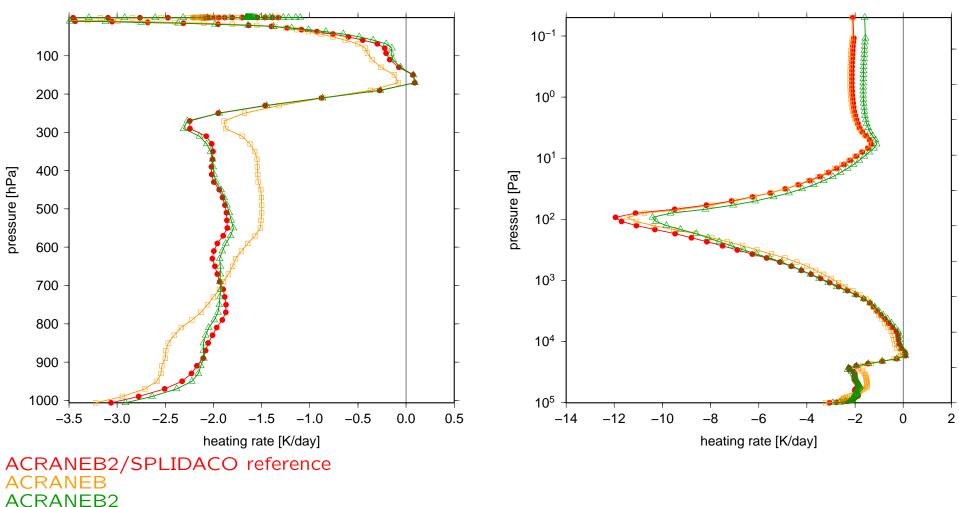
mid-latitude summer, all gases present



27

Comparison with old ACRANEB – thermal band

mid-latitude summer, all gases present



vertical axis linear in pressure

vertical axis logarithmic in pressure

Remaining issues (not necessarily in chronological order)

- improvement of thermal O_3 fit
- retuning of statistical model, incorporating dependency on vertical resolution
- validation in 3D model, comparison with RRTM
- going to more reliable fitting reference (LBLRTM?) current fits reproduce SPLIDACO reference with error ~0.1 K/day, but error of reference itself is several times higher
- addressing problem of spectral overlap between gases and clouds
- publication (probably in two steps, but what if we are not lucky with gas-cloud overlap?)

Priorities (based on afternoon discussion 7.3.2013)

- improve thermal O_3 fit so that statistical model is not contaminated by error seen in subarctic winter case
- put ACRANEB2 code into 3D model, perform basic validation, evaluate and possibly optimize CPU cost
- perform clearsky comparisons against RRTM
- run stretched ARPEGE with ALARO physics and 87 levels to get EBL fluxes for retuning statistical model (short integration adapting to new vertical resolution followed by single timestep integration in clearsky mode; 4 cases covering all seasons)
- retune statistical model with 87 levels (reformulate it if needed)
- test performance of statistical model with various vertical resolutions, find some simple solution if dependency on vertical resolution turns to be significant

Priorities (continued)

- baseline version of ACRANEB2 should be delivered in June 2013
- publication strategy should be agreed, there are still some problems to be addressed:
 - insufficient accuracy of SPLIDACO fitting reference
 - unknown importance of gas-cloud overlaps
 - need for reliable reference including clouds and aerosols

Additional issues (possibly contributed by UGent students)

- solar intermittency
 - target is to parameterize dependency of solar transmissions on sun elevation
 - within intermittency time interval, solar transmissions would be computed accurately for lowest sun elevation and interpolated for higher elevations (shorter optical paths)
 - only minor CPU savings are expected
- recreating narrowband SPLIDACO inputs from more up to date spectroscopic dataset
 - target is to obtain more reliable fitting reference and allow for updates of CO_2 + composition
 - mastering of some publicly available line by line model will be necessary